Aga Khan Schools



University Counselling Handbook

Published in the 2023-24 Academic Year for the IB Class of 2025







Contents

Introduction	4
Responsibilities of the Student in the University Application Process	5
Differences in the US, UK, Canadian and Australian Application Processes	6
University Planning Timeline	7
Advice from DP2s to DP1s	9
Beginning the College/University Search	10
Types of Colleges/Universities/Living Options/Courses/Degrees	11
Choosing a Course/Major	12
Online Career Resources	13
Choosing Universities/Colleges to Apply to	14
Tips for Organisation	17
Application Fees/Visa Fees/Testing Fees	18
English Language Proficiency Exams	19
The UK Application Process	20
The US Application Process	23
Standardised Testing: ACT/SAT	25
The Canadian Application Process	26
The Australian Application Process	30
The Portuguese Application Process	32
The European Application Process	35
The Asian Application Process	38
The South African Application Process	41
Financial Aid and Scholarships	43
University Expenses and Budgeting	51
Writing Personal Statements/Essays for Applications	54
The UK Personal Statement	55
US Personal Statements and Essays	56
Understanding an Admissions Decision	58
Choosing Where to Attend	59
Next Steps After Selecting a College/University	60
Application Organisers and Password Page	61
Application Research/Completion Sheet	63
Notes	66

Introduction

The Aga Khan Schools University Counselling Handbook has been prepared in order to orient you to the complex and exciting process of university application and selection. The handbook provides definite guidelines and schedules that will help you comprehend the many issues and challenges you will face in your last years of secondary school. It is designed to provide beginning steps and an outline of the application process and curriculum in various countries. In short, the following pages serve as a road map that will guide you as you embark on the transition from secondary school to university. It will be helpful only to the extent that you take advantage of the information it contains. The book does not replace the help of the University Counselling Office. However, it does provide answers to frequently-asked questions, it can help you organise your thoughts about university and, in general, it can eliminate much confusion if you take the time to read it and incorporate its recommendations into your university planning.

To make wise choices for the future means to be intelligently informed. A wise decision is based on self-knowledge and an awareness of the opportunities that are best suited to your particular needs. Whilst teachers have been preparing you for the academic challenges of higher education, the University Counselling Office aims to assist you in getting there. To this end, this handbook has been created.

Contributors:

Samantha Caras Safiya Jetha Khatdija Meghjani Ryan Pakebusch Pragati Pandey Chase Taylor Navroz Tharani Theresa Urist Adnan Visram

Responsibilities of the Student in the University Application Process

- 1. You must engage in honest, thoughtful reflection and analysis of your strengths, weaknesses, ideas, goals and dreams and apply this knowledge thoughtfully in the university search and application process. Believe in yourself.
- 2. You must do the best academic work of which you are capable, through the completion of your secondary school experience.
- 3. You must take control of and responsibility for the process rather than be dragged through it. You are the one who must bear the consequences for your final decision, so make it thoughtfully and well.
- 4. You must do the research necessary to find and apply to a variety of universities you would be happy to attend.
- 5. You must be considerate of the concerns and opinions of your family members, your University Counsellor and others who must contribute to the process, whilst remaining true to yourself.
- 6. You must register for and take appropriate standardised tests in a timely fashion.
- 7. You must communicate with your University Counsellor as your interests and priorities change.
- 8. You must meet all deadlines including those of the University Counselling Office as well as those of university admissions offices.
- 9. You must complete your applications and essays with care and attention.
- 10. You must maintain a sense of humour this is supposed to be fun!



Differences in the US, UK, Canadian and Australian Application Processes

Universities in different countries have different application requirements and vary greatly in the qualities they look for in an applicant. Reference the table below to see the differences between them.

Country	Preferred (Major) Course Considered	IB Scores (predicted grades) Considered	Tests Required	Recommendation Letters Needed	Personal Statements
S	It depends. Some universities consider candidates for specific programmes, whilst other universities may not require applicants to determine a specific course of study when they apply	Schools consider all grades from Grade 9-DP2 as well as predicted IB grades	For some US schools SAT or ACT is required	At least two: one from counsellors and one from a teacher	Required; written on topic of your choice. More specifically about YOU
CANADA	Yes	Schools consider all grades from Grades 9-DP2 as well as predicted IB grades	Most require proof of language proficiency such as TOEFL or IELTS	Recommendations may be required, particularly for scholarship applications	Varies by university, and is often required in scholarship applications
Ě	Yes	Schools consider only predicted IB grades	None required except for high ranking schools (such as Oxbridge) that require tests for specific disciplines, i.e., BMAT (medicine) or LNAT (law)	One from teacher required	Required; written on why you would like to study the course you are applying to and what makes you qualified
AUSTRALIA	Yes	Schools consider only predicted IB grades	Proof of language proficiency such as IELTS and additional testing for highly selective programmes	Q	Q

University Planning Timeline

For you and your parent(s)/guardian(s), the university selection process can be exciting, puzzling, challenging and exhausting! It is further complicated by various deadlines, testing requirements, application procedures and by expectations of family, friends, teachers and others.

The following timeline has been developed to help you keep these factors in perspective and to stay organised during the university application process.

NOTE: University Counsellors set internal deadlines because of school breaks, internet issues and/or heavy workloads. University Counsellors will let you know of these internal deadlines far in advance; these should be taken as STRICT deadlines. There is no guarantee that your school materials will be submitted to university admissions offices over the breaks or whilst university counsellors are not on campus. Adhering to internal deadlines ensures that the process runs smoothly for everyone. Deadlines for individual schools will vary so it is your responsibility to keep track of your own deadlines, including all internal deadlines. If your school uses BridgeU, it is another tool that will help you to stay on top of your application deadlines.

DP1 / Grade 11

It is imperative that you take your academic performance seriously. This means serious application, planned hours of study, a realistic time budget, high standards of work on assignments and projects, and a sincere desire to do the best academic work possible. If you have not worked up to your potential during the first two years of secondary school, it is crucial that you exhibit solid academic performance during your DP1 year.

September 2023-March 2024	 Develop a resume Plan your DP2 courses Prepare for the SAT/ACT (if applying to the US): Register for the SAT/ACT Take an ACT/SAT practice test Start researching schools Talk to your parents/guardians about budget for university and financial aid
March 2024	 Register online by early March for the April ACT and late March for the May SAT
April-May 2024	• Take the April ACT and May SAT (if applying to the US)
June 2024	Prepare for a meaningful and substantive summer holiday!
Summer Break	 Research universities/colleges Investigate scholarship options Finalise university/college list Write personal statements Communicate with your counsellor about the above (use email and online platform) US applications OPEN (August) Research campuses and take online university/college tours Register online in early August for the September ACT If necessary, take the TOEFL/IELTS

DP2 / Grade 12

It is important that your DP2 year grades reflect a sincere and sustained effort throughout the whole year. At universities, acceptance is contingent upon you maintaining or improving your level of achievement. Universities may withdraw your acceptance if you demonstrate a marked drop in performance.

August/September 2024	 Hit the ground running during your DP2 year by continuing to submit drafts of your essays/personal statements Register online for the ACT/SAT by early September for the October SAT/ACT Write, edit and finalise personal statements! Keep uni list current with counselor (use email and online platform) Sign up/register for Common Application and other online application portals Research funding 				
October 2024	 Finish everything if applying for Early Decision/Early Action deadline schools in the US Write, edit and finalise personal statements! Fill out the CSS profile (financial aid application for some US universities) 				
15 October 2024	 UCAS applications due for Oxford or Cambridge (all programmes) UK medicine applications due 				
November 2024	 Predicted IB grades given by teachers Finalise university-specific essays Applications for UK and Canada OPEN Register for December SAT/ACT if necessary 				
1-15 November 2024	Most Early Application deadlines for US universities				
December 2024	 Finish all applications before break Many Early Decision/Early Action decisions arrive 				
January 2025	 Make sure that your university list is 100% accurate with your counsellor (via online platform used by school). Counsellors use that list to send out transcripts (academic records) and recommendations. 				
1 January 2025	Application deadline for some US universities				
15 January 2025	 Application deadline for many US and Canadian universities ALL applications should be submitted 				
Late January 2025	Application deadlines for most UK programmes				
Late January-March 2025	 Many scholarship applications and financial aid applications due 				
February-April 2025	 Decisions begin to arrive! Review financial aid packages Make a pro/con list of schools you are accepted to 				

April 2025	 Make sure your university counsellor is aware of any acceptances, denials and waitlist decisions Be sure that your counsellor is up to date with accurate information on your results (use online university counselling platform to record results) 				
1 April 2025	 US university decisions issued with financial aid offers / Australia and South Africa applications open 				
Rolling Basis	 Decisions from Canadian and UK universities issued 				
1 May 2025	• Deadline to accept/decline offers for many US universities. Deposit must be made.				
June 2025	 Make sure that final transcript/IB Diploma results are sent to the university where you will be attending Send thank you letters to everyone who helped you through this process! 				

Advice from DP2s to DP1s

Here is some wise advice as you embark on the university application process from students who have already been through it.

- It is harder to raise your grades in the DP years (Grade 11 and 12) than you think it will be.
- Start looking at universities in January of your DP1 year; finish your essays over the summer.
- Ask about the negatives when you research universities.
- Like your "safe" schools you may need them.
- Don't just pick a university because your friends like it.
- Don't get hooked on one school or one course you might not be admitted there.
- Your ideas about what you want may change over time.
- Don't obsess over the university process you still need to do well in school.
- Don't just focus on school find an activity that you love.
- Don't let the university application process dictate what activities you do.
- Start forming good relationships with teachers now so you have people you can ask to write recommendations for you.
- Look at some applications now to learn what they ask.
- Plan carefully to take your standardised tests so you can fit them all in.
- Save a copy of a graded writing sample from your DP1 year (an analytic assignment from English or history).
- Write a narrative, a story reflect on a personal project, community service, internship, work experience. What did you learn?

Beginning the College/University Search

It is time to begin actively thinking about university and your career. You should review and discuss your interests, goals, strengths and weaknesses in your initial meeting with your university counsellor. Check out university websites, look over printed university materials, talk with friends and family who are now attending university, and attend informational sessions with university admissions officers. Remember, the more information that you gather, the better your chances of making a realistic and suitable decision about university.

Be sure that your Higher Level courses support your college and career plans. As the International Baccalaureate (IB) is a university preparatory curriculum, its courses are designed to prepare students to meet admissions requirements. However, you should make sure that the courses you take will strengthen your record and prepare you more fully for a particular major field and programme of interest. Ongoing conversations with your university counsellor regarding academic and extracurricular records are helpful to this process.

FAQ: What's the difference between a college and a university?

Colleges:

- In the US, colleges are usually smaller schools. In Canada, colleges are typically two-year technical schools that prepare students for a particular career.
- Typically only offer programmes for undergraduate study (some offer a few programmes for graduate study)
- Also refers to smaller divisions of one university i.e., Harvard College is the undergraduate division of Harvard University
- May also refer to residence halls (i.e., Yale University has residential colleges)

Universities:

- Are made up of many different schools (School of Business, School of Divinity, etc.)
- May have undergraduate, graduate and even post-graduate (doctoral) study opportunities

NOTE: Some of the terminology around colleges and universities can be confusing. For example, a research university is NOT the only place that allows students opportunities to conduct research, and a technical school is NOT the only place that will prepare students for careers in technology. In fact, many smaller liberal arts colleges provide wonderful options for students to conduct research and gain experience in particular career fields. For example, NYU Abu Dhabi is a liberal arts school that boasts impressive research facilities and a faculty with strong technological expertise. Also, different university systems require students to determine a course of study at different points in the process. In the US, for example, it is not unusual for a student to enter college or university "undecided". Such students generally spend their first year fulfilling general requirements and taking courses in areas of interest before committing to a particular major or programme of study. Students often pick a course of study based on what they think they want as a future career; however, it is also important to keep an open mind. Through exploration – including coursework, internships and research – you may discover a field that fits you that you had not previously considered.

Types of Colleges/Universities/ Living Options/Courses/Degrees

Before beginning your search, familiarise yourself with the different types of colleges and universities and the types of majors (courses of study) and degrees offered. Because you are applying right out of secondary school (in most cases), you will be seeking an undergraduate degree.

Types of Colleges/Universities

Private:

Private colleges and universities are funded through tuition, fees, private gifts, corporate contributions and endowments. Particularly in the US, private schools are typically more expensive than publicly funded institutions but may provide better financial aid. Examples: Wellesley College, Emory University, Bowdoin College, Yale University.

Public:

Public colleges and universities are partially funded by tax dollars; typically they cost less than private schools. However, they may not provide as much financial aid. Examples: University College London, University of Toronto, McGill University, University of California Los Angeles (UCLA).

College/University Living Options

Commuter:

A commuter is a college or university student who generally lives locally and drives or takes public transportation to campus every day. Commuter students are usually local residents, although any student who lives off campus may be considered a commuter. Commuter students are not bound to the same rules that govern campus residents. Whilst commuting may seem like a less expensive option for college, keep in mind that some colleges take into account oncampus living expenses in determining financial aid.

Residential:

A residential student is one who lives on a college campus, in a dormitory, college-run apartment building or other setting. By living on campus with other students, you will be part of a living/ learning environment. NOTE: Students who live on campus statistically have higher grades and complete more credits each semester than their off campus counterparts; students who live on campus are more likely to graduate on time and get involved in campus activities, both extracurricular and academic.

Types of Majors/Courses of Study

Liberal arts:

A liberal arts education refers to studies in a college or university intended to provide a broad base of knowledge and develop intellectual capacities. A liberal arts education prepares students to work in a variety of jobs. Liberal arts majors are often described as majors that "teach you how to think". Examples of liberal arts majors include: language, philosophy, mathematics, history, literature, psychology. This is different from other types of education where students develop professional or vocational skills for a specific job. **If you are undecided about what you want to study, it is best to pursue a liberal arts degree.**

Types of College/University Degrees

Pre-professional:

Pre-professional majors are majors that prepare students for one specific field. Because they are focused majors, there is typically less flexibility in picking courses. But for students who know what they want to study, a pre-professional major will provide them with the skills and training necessary to enter a particular career. Some pre-professional majors include: engineering, business and nursing.

Two-year undergraduate (associate's degree):

These degrees are typically granted for two years of full-time college study.

Four-year undergraduate (bachelor's degree):

Colleges and universities give these degrees for four (and in some cases three) years of full-time study. Some students pursue their bachelor's degree after completing their associate's degree, whilst some students directly pursue their bachelor's degree after secondary school.

Graduate:

A professional degree that a student obtains after completing a bachelor's degree. Graduate degrees typically prepare students to enter a specific field with very specialised training. For example, a student intending to become a doctor must complete medical school to earn an MD. Some other kinds of graduate degrees include master's degrees and PhDs (doctoral degrees).

Choosing a Course/Major

Depending on where you apply, the course you would like to take may be considered with your admission to the university. If you are planning to enrol in a pre-professional programme such as nursing, business or engineering, you MUST know ahead of time since you have to start the appropriate courses in your first year, regardless of which country you plan to go to.

Course selection internationally:



You usually have two years to decide what major/course you would like to choose. Exploration of courses in different disciplines allows you to make a concrete choice. You usually have one year to decide what major/course you would like to choose, but should have a general idea of what you want to study when you apply.

UK and AUSTRALIA

You must know when you apply which course you would like to choose and you have limited ability to change.

A NOTE ON SELECTING YOUR HL SUBJECTS AND YOUR UNIVERSITY COURSE OF STUDY:

Many universities, particularly in Canada and the UK, require certain IB scores on specific HL and SL subjects in order to be admitted into a course of study. Therefore, when determining which HL and SL subjects to pursue, it is critical that you do so with your university and career plans in mind.

For example, at the University College London the minimum requirements for admission to the mechanical engineering programme are: 38-39 IB points; a total of 18-19 points in three HL subjects including mathematics and physics at Grade 6, with no score below 5.

REMEMBER: The HL subjects that you select and the grades that you earn in them will have a direct effect on whether you are admissible to a particular course of study. It is important to know early on in the process what programmes of study you can pursue, given the HL and SL subjects you select and the scores that you earn in them.

Choose a Course That:

- Aligns with your HL subjects
- You have all the pre-requisites for
- You are interested in studying for three or four years
- Will prepare you well for what you want to do in the future
- You might like a course that aligns with your passions and interests

How?

Most universities have fantastic websites. There is always an academics section where you can browse the programmes they offer.

Search Tips:

- Each course or department has a website from there you will be able to find the SPECIFIC classes they are offering right now for your course; if the classes sound interesting to you, it may be a good fit! Take note of it so you don't forget using an online platform or a spreadsheet.
- You may also find helpful information about applying as a first year student. For example, courses may offer a scholarship for an incoming student. Try to gather as much information as possible so you can see if the course is right for you.

Online Career Resources

Here are some other online career tools that can help you evaluate your strengths and weaknesses which can help you choose your major/course.

University Counselling Platforms

If your school uses an online platform like UniFrog or Maialearning, use the exploration functions to articulate your interests, skills and experiences, as well as determine additional steps to take in achieving your goals. Use careers modules to explore career options, related careers and related courses of study.

Here are some other online options that you may find useful:
www.bigfuture.collegeboard.org
www.careerkey.com
www.myersbriggs.org
www.focus2career.com
www.assessment.com
www.colorwize.com
www.careerbuilder.com
www.careercornerstone.org
www.queendom.com/tests

Choosing Universities/Colleges to Apply to

Choosing a college or university is an important step towards your future career. There are thousands of universities all over the world, and it is up to YOU to find which is the best FIT for you. Other factors may influence that decision, however the most important thing is to choose an institution where YOU are going to be the happiest and able to thrive academically.

Reputations

Every college has its own reputation. Basing decisions on reputation alone may prevent students from seeing the great opportunities lesser-known universities provide. Therefore, THINK OUTSIDE THE BOX and look beyond the big names to other schools that have fantastic programmes that you may not know about. Have an open mind and investigate those schools that you may not be too familiar with.

Factors to Consider:

- Location (country and region)
- Size of the student body (1,000-up to 100,000!)
- Campus type (urban, suburban or rural)
- Academic programmes
- Campus life
- Cost (scholarships, meal plans, transport)
- Diversity
- Retention and graduation rates

Reaches, Targets and Safeties

Did you know? There are more than 17,000 universities and colleges in the world!

It is important to be strategic in choosing which universities you apply to. When making your university list, include schools that fit into each of these three categories: Reach, Target, Safety. In order to figure out what category a school falls into, you will have to do some research. Make sure to only apply to schools that you would actually want to attend. Finding a safety school that interests you might take a bit of time!

Туре	Description					
REACH	A "reach" school is one that you dream of going to, but that might be a little out of your reach. Their average student might have predicted IB scores or SAT/ACT scores above yours OR it might just be an extremely selective school. For example, universities like Harvard University, Yale University, Imperial College London, Oxford University and Cambridge University are always in the "reach" category, regardless of how strong your academic record is.					
TARGET	The majority of your schools should be in this section. A "target" school is one that you really want to attend AND that fits academically. For example, your predicted IB scores and standardised test scores are the same as their average student.					
SAFETY	A "safety" school is one that you can fall back on. Your grades/scores should be well above the school's average student and you should be fairly certain that you will be accepted.					

Finding the Right Fit

Things to consider when you are choosing where to apply :

- 1 Kinds of Colleges and Universities
 - a. What kind of degree do I want? Associate's? Bachelor's?
- 2 Location
 - a. What country do I want to be in?
 - b. How far away do I want to be from home?
 - i. Where do I have a support system?
 - ii. What are my financial limitations?
- 3 Campus Setting
 - a. Do I want to be in a city? What climates can I handle?
 - b. Do I want to live on campus and have a campus community?
 - c. Do I care about sports? Activism? Religious community?
 - d. What size school do I want? i. Small (<2,000) ii. Medium (2,000-15,000)
 - iii. Large (>15,000)

4 Cost

- a. Do I know the actual cost of the schools I'm looking at?
 - i. Don't shy away from "expensive" schools just because of the cost. In fact, some private non-profit schools in the U.S., whilst the most expensive, may also offer the most aid if you qualify.
- b. Will I qualify for financial aid? Do they offer financial aid to international students?
- c. Am I eligible for scholarships? (From the college, state, government, etc.)
- 5 Major/Area of Study
 - a. What are my interests? Are they offered?
 - i. Even if you don't know what you want to major in, pay attention to what the college offers. If you're mostly interested in humanities/social science, you probably shouldn't apply to a technical school!
- 6 Learning Environment
 - a. Do I prefer small classroom discussions or large lectures? Do I want to work closely with my professors? Do I want to be at a research university?
 - b. Would I benefit from going to a liberal arts college? (Click here to learn more)

Take a Quick Inventory of What You Are Seeking

- 1. Where would you like to attend university?
 - a. United States
 - b. Canada
 - c. United Kingdom
 - d. Australia
 - e. India
 - f. Kenya
 - g. Middle East
 - h. South Africa
 - i. Asia
 - j. Other
- 2. What general subject areas are you interested in?
 - a. Arts
 - b. Biological and Life Sciences
 - c. Business/Marketing/Economics
 - d. Education
 - e. Engineering
 - f. Health professions/ Medicine
 - g. Humanities (English, history, languages, etc.)
 - h. Law
 - i. Physical Sciences
 - j. Social Sciences (Psychology, anthropology, sociology, etc.)
 - k. Theology
 - I. Other
- 3. What types of activities would you like to get involved in at university?
 - a. Music groups
 - b. Dance groups
 - c. Athletics
 - d. Student Government
 - e. Volunteer organisations
 - f. Model United Nations
 - g. Theatre
- 4. What average IB score for admitted applicants is best suited for you?
 - a. 28-32
 - b. 32-36
 - c. 36-40
 - d. 40-45
- 5. What kind of financial assistance will you need?
 - a. Need-based
 - b. Merit based (scholarships)
 - c. Athletic scholarship
 - d. Work-study
- 6. List any other special resources you may need at your future college/university

Finding the right college takes hard work, time and dedication. Knowing your personal preferences will help you find the right match for you.

Tips for Organisation

Applying to university is a lengthy process; it requires individualised attention and cannot be done overnight. Therefore, plan ahead and get started on your applications as soon as possible. Additionally, applying to university is a two-way street: you MUST take initiative to do your own research and be proactive in filling out your paperwork so you can meet all the necessary deadlines and, in return, you will help your university counsellors make your application process easier. As always, you are welcome to make an appointment with your university counsellor to discuss your options. Stay focused, be open-minded and work hard. It will pay off!

Once you have narrowed your list, it is time to look at the admissions requirements of the schools in which you are interested. Before you get started, here are some helpful suggestions for organisation:

Online Platform (ie. UniFrog, Maialearning, BridgeU)

- Log into your account frequently
- Once you build your profile, the platform will generate a list of university matches that you can research
- If a university interests you, add it to your shortlist
- Track and update your platform account regularly

Password Page

- Universities have many separate databases to complete your application and also to check your status after you've submitted your application
- Create a safe password page on your computer or in a notebook or on your mobile phone so you can keep them all straight; a sample is located in the back of this handbook

File Folders

- Have a different file folder for each university you are applying to
- Keep the brochures/prospectus guides of the universities you would like to apply to so that you can refer to them later
- Keep a copy of all of your paperwork

A NOTE ON LISTING YOUR NAME:

It is important to make sure that you use the exact same name for all of your official documents. Your birth certificate, passport, school academic records (including ManageBac account), score reports for SAT, ACT and English language proficiency testing, and IB Diploma should have your name listed in the exact same way. When you apply to university, schools receive multiple documents from multiple sources. The only way that they can make sure to put all of your credentials together is if your name matches exactly. Therefore, it is critical in your DP1 year to review your official documents and make sure that all of your names are listed in the same way.

Another critical reason why all documents need to match is that when you go to apply for your student visa, you will need to present your credentials, including your admission letter from your university and your passport. It is very likely that your visa will be denied if the names on your documents do not match.

OVERALL TIPS

- I. USE your online platform account
- 2. KNOW the deadlines for each school you are applying to - create a spreadsheet to help!
- 3. RESEARCH your school's requirements
- 4. ASK if you have questions
- 5. PLAN ahead so you are not rushing at the last minute!
- 6. COMMUNICATE with the University Counselling Office regularly in writing to ensure your applications are sorted by the deadline


Application Fees/Visa Fees/Testing Fees

Many students do not realise that application fees can be expensive and quickly add up. It is important to budget early. Beyond application fees and fees for sending official score reports, you will also need to budget for visa fees.

	Application Fee	Student Visa Fee
UK	£27.50 for up to five choices.	£490
US	Between US\$50-80 per university. Additionally, students may need to send official SAT or ACT scores. The cost for sending SAT score reports is approx US\$14 per report; for ACT it is approx US\$18.50 per report. In some cases students may also need to send official TOEFL scores to universities. These score reports cost US\$25 each.	US\$185
CANADA	CANADA CANADA Applying to up to three Ontario universities costs US\$156. After that it's US\$50 per university added. Non- Ontario university application fees, such as for McGill or the University of British Columbia can range up to US\$130 each.	
AUSTRALIA	There is no set schedule of application fees.	AUD \$710

A NOTE ON PAYING APPLICATION FEES:

Because most applications are online, students are often required to pay application fees by using a credit card. If your family does not yet have a credit card and is able to get one, it is important that you do so in advance of your application process. Students receiving very significant financial aid may be eligible for application fee waivers at some universities, particularly in the US.



In addition to planning for application fees and visa fees, it is also important to budget for testing. If you are applying to the US, that will likely involve SAT or ACT testing. (See Handbook section on Standardised Testing for US Universities.)

English Language Proficiency Exams

As an AKS student, you attend an English-language medium school. However, in some cases, you will need to prove your English language proficiency in order to secure admission and/or a student visa. For example, it is common that students with Indian passports must take and pass the IELTS exam in order to be issued a visa for study in Canada. It is important for you to research the requirements of the universities you apply to so that you can plan for and budget for these exams, if needed.

	TOEFL	IELTS			
Administered By	Educational Testing Service (ETS) in the US	British Council, the University of Cambridge ESOL Examinations and IDP			
Uses	US English	UK English			
Sections	 Reading Listening Speaking Writing 	 Reading Listening Speaking (in person) Writing 			
Length	3 hours and 15 minutes	2 hours and 45 minutes			
Scores	Total 0-120 Points	Between 0-9 with half scores			
Cost	US\$180-325 depending on location	US\$255 depending on location			
Minimum Suggested Scores for University	Most universities require a minimum score of a 90/120	Most universities require a minimum of a 6.5 average across all four skills, with none lower than a 6.0			

The UK Application Process



Universities in the UK conduct admission through ONE online system called UCAS (**www.** ucas.com).

There Are Six Steps to the Process:



Tariffs

Some UK universities use a point system in evaluating applications. A particular university may say it requires X amount of UCAS tariff points; it is referring to the points system as designated to the right. However, you may increase your tariff points by taking extra activities or exams:

IB Diploma Points	UCAS Tariff	IB Diploma Points	UCAS Tariff
45	720	34	479
44	698	33	457
43	676	32	435
42	654	31	413
41	632	30	392
40	611	29	370
39	589	28	348
38	567	27	326
37	545	26	304
36	523	25	282
35	501	24	260

TIPS:

- 1. You must apply for a specific course when applying for an undergraduate degree and you must meet the point requirements indicated.
- 2. The UK only allows students to apply to five universities, but you can choose different courses at each.
- 3. You only fill out ONE application for all the UK universities you apply to.
- 4. Only ONE recommendation letter is required for the UK application.
- 5. Personal statements are geared towards the qualifications you have that make you suitable for the course(s) you are applying for.
- 6. The UK administers conditional offers, meaning they will accept you with certain expectations.

UCAS Application Flowchart

Apply online

Explore subjects in the UCAS Hub and find courses in the search tool. Check entry requirements and application deadlines:

15 October at 18:00 (UK time) – all courses at the universities of Oxford and Cambridge, and most courses in medicine, veterinary science/medicine, and dentistry.

25 January at 18:00 (UK time) – the majority of undergraduate courses.

Wait to hear back

Universities or colleges will decide whether to make you an offer. It'll be:

- unconditional if you've already met the entry requirements
- > conditional if the offer's based on your exam results

If you're not accepted by your choices, or you decline any offers you receive, you can use Extra to apply for more choices, one at a time.

Reply to your offers

Once all the decisions are in, you have to reply to your offers by a specific deadline.

- Select a firm choice this is your first choice.
- If your firm choice is conditional, select an insurance choice too, if you want – this is a back-up.
- > Decline any other offers.

Find out if you've got a place

You'll see in your application if your place is confirmed.

- If your firm choice is unconditional, the place is yours!
- If your place is conditional, the university or college will update your status when they have your exam results, or other evidence you've met the conditions.
- You may be unsuccessful if you don't meet the conditions – in this case, you can use Clearing to apply for more courses.



The UK Admission Process

Some courses of study at more selective UK universities may require additional entrance testing. The table below details the variety of entrance tests that are used.

Exam	Purpose
UKCAT	The UK Clinical Aptitude Test (UKCAT) is used as part of the selection process by a number of UK medical and dental schools to help them choose from among the high level of applicants applying to their courses.
ВМАТ	The BioMedical Admissions Test (BMAT) is a subject-specific admissions test taken by applicants to certain medicine, veterinary medicine and related courses. The BMAT is owned and administered by Cambridge Assessment, one of the world's largest assessment agencies. It is responsible for producing and marking the test, and also facilitates a worldwide centre network at which candidates can sit the BMAT.
ELAT	The English Literature Admissions Test (ELAT) is a pre-interview admissions test for applicants to undergraduate courses in English at the University of Oxford. The test is designed to enable applicants to show their ability in the key skill of close reading, paying attention to such elements as the language, imagery, allusion, syntax, form and structure of the passages set for comment.
НАТ	The History Aptitude Test (HAT) is a two-hour subject-specific admissions test, which is taken by applicants to the University of Oxford's undergraduate degree courses in history and its joint schools. Cambridge Assessment is working in partnership with the University of Oxford to administer the HAT.
ΡΑΤ	The Physics Aptitude Test (PAT) is a two-hour subject-specific admissions test, which is taken by applicants to all University of Oxford physics and engineering undergraduate degree courses. Cambridge Assessment is working in partnership with the University of Oxford to administer the PAT.
STEP	The Sixth Term Examination Paper (STEP) is a well-established mathematics university admissions test, which is used to help to select very academically able students for courses which are usually oversubscribed. STEP was originally administered by OCR (Oxford, Cambridge and RSA Examinations). However, STEP has been transferred from OCR to its parent Cambridge Assessment which has a specialist team that manages assessments relating specifically to university entrance.
TSA Cambridge	The University of Cambridge uses the Thinking Skills Assessment (TSA), a 90 minute multiple choice test consisting of 50 questions. The standard TSA measures an applicant's critical thinking and problem solving skills. A separate version of the test – containing only critical thinking questions – is used for admissions to Politics, Psychology and Sociology (PPS) by some colleges.
TSA Oxford	The TSA (University of Oxford) is a pre-interview admissions test for applicants to undergraduate courses in PPE, EandM, EP, geography, psychology and philosophy, psychology and linguistics, and philosophy and linguistics at the University of Oxford. Admissions decisions are complex because candidates come from a wide variety of subject backgrounds, and the study of these subjects requires a range of abilities. TSA will help tutors to assess whether candidates have the necessary skills and aptitudes.
TSA UCL	The TSA is a 90 minute multiple choice test consisting of 50 questions. These measure an applicant's critical thinking and problem-solving skills.
LNAT	Most universities require the Law National Aptitude Test (LNAT), which is used by universities in the candidate selection process for undergraduate law courses. The test helps universities to make fairer choices among the many highly-qualified applicants who want to join their undergraduate law programmes. It is used in collaboration with other admissions processes such as UCAS application and academic qualifications. The test is not designed to test a candidates' knowledge of law or any other subject but to demonstrate their aptitude for the skills required to study law.

The US Application Process



There Are Generally Two Ways Students Apply to US Universities:

- 1. Common application (www.commonapp.org)
- 2. Individual university's application; available online through the university's website

Information on Applying

A. The common application allows students to apply to multiple US universities with one application.

It has several parts:

- The general application which includes basic information
- The school specific supplement which is an additional requirement by universities with more specific questions
- You must also submit a transcript, up to two teacher recommendation letters, and a counsellor recommendation (these can be requested and are submitted through BridgeU by your University Counsellor).
- B. US universities evaluate applications through a holistic review process. The following things are strongly considered when reviewing an applicant:
 - Grades and curriculum

Universities will consider your overall academic performance beginning in Grade 9, including both SL and HL subjects.

NOTE ON GRADE POINT AVERAGE (GPA): Many US universities list the average GPA of admitted students on a 4 point scale. For IB students, this number can be confusing. In order to determine a GPA, use the table below. Be aware that some universities weight HL courses more than SL courses in determining a student's GPA. Whilst the table below may help you determine your GPA, colleges and universities are aware of the IB curriculum, including the 7 point grading scale and rigour of HL and SL courses.

IB Points	7	6	6	5	5	5	4	4	3	2	1
Grade Equivalent	A+	А	A-	B+	В	B-	C+	С	C-	D	F
Percentage	97- 100	94- 96	90- 93	87- 89	84- 86	80- 83	77- 79	74- 76	70- 73	60- 69	59- 0
4.0 Scale	4.3	4.0	3.7	3.3	3.0	2.7	2.3	2.0	1.7	1.3- 0.7	0

- Standardised Testing Scores \longrightarrow SATs or ACTs

These scores are used by many US colleges/universities and having high scores can make you a competitive applicant.

Personal Statement/Essay

This is where your personality will be revealed. Your essay should be thoughtful, unique and personal. Be creative and write something that reveals your personality.

• Extracurricular Activities

US universities are looking for applicants who will make contributions to the campus community beyond the classroom. The depth and/or breadth of your activities provide a better picture of you as a whole.

• Recommendation Letters (two from teachers; one from counsellor)

Your recommendation letters from your teachers further enhance your application. Carefully select teachers who know you well inside and outside of the classroom to write your recommendations. Get to know your university counsellor well to aid in this process.

Application Options For US universities: Early Decision, Early Action, and Regular Decision (ED/EA/RD)

NOTE: Not all schools offer ED/EA and there may be a limit to how many you can apply to. Please research this for each school you are interested in.

Early Decision (ED)

ED applications are due much earlier than regular decision applications – typically in November. Applying ED is a BINDING application, which means you MUST attend that university if you are admitted (there are some exceptions made for financial aid reasons). ED applicants will receive their admissions quite early, typically in December or January. You should only apply ED if you are 100% sure you want to attend the school – you will have to WITHDRAW all of your other applications if you choose to attend. You may want to wait for regular decision (RD) if you think your Grade 12 grades will improve your chances OR if you are really counting on financial aid. Since applying ED is binding, you won't be able to compare financial aid packages. For some schools ED admission rates are higher, but this is not the case for every school. Do your research.

Early Action (EA)

EA applications are similar to ED, but are NON-BINDING. The same drawbacks apply with regards to grades from Grade 12. The great thing about EA is that you are allowed to keep your RD applications active and can wait until (in the US) 1 May to make your decision. Basically, applying EA just allows youto hear back early from a school.

Regular Decision (RD)

RD applications are just that - regular! You will go through the normal application process. Keep in mind that there are hard admissions deadlines (i.e., "all RD applications are due 15 January") and there are rolling admissions deadlines (i.e. they accept applications in waves and/or continuously accept them up until a certain date and will send out admission/rejection letters as they come).

Standardised Testing: ACT/SAT

The ACT or the SAT are used in the application processes of many US universities. Don't know which test to take? Take practice tests online! In general, we recommend that you take the same test two times. Here are some key differences between the SAT and ACT:

	Digital SAT	Paper ACT	
Cost	US\$103	US\$181.50	
Format	Digital only via a College Board app	Paper and Pencil	
Timing	2 hours and 14 minutes	2 hours and 55 minutes	
Structure	Stage Adaptive: The difficulty of a section's second stage is based on performance in the first stage; the test tailors the second stage to the student	Static: The test does not change based on a student's performance	
Sections	 Two sections, each with two stages Reading and Writing Stage 1 (32 min, 27 items) Reading and Writing Stage 2 (32 min, 27 items) Math Stage 1 (35 min, 22 items) Math Stage 2 (35 min, 22 items) 	Four tests • English (45 min, 75 items) • Math (60 min, 60 items) • Reading (35 min, 40 items) • Science (35 min, 40 items) • Optional Essay (40 min, 1 item)	
Test scores	400-1600 Total Score: 200-800 Reading and Writing; 200-800 math	1-36 Composite Score (rounded average of test scores) 1-36 each test: English, math, reading and science	
Score reports	Available days after the exam	Available two weeks after the exam	

You receive four free score reports every time you register for the SAT. We highly recommend that you take advantage of these reports, as additional reports are subject to a fee.

Also, using registration score reports ensures that the test scores are sent to universities as early as possible. Choosing your score recipients during the registration process ensures that universities have the most complete set of your information to review for admission as well as scholarship awards, course placement, or selection to a specific programme or major. In a recent survey, universities said that receiving score reports is important to them because it shows which students are interested in their schools.

For a full list of university codes refer to (sat.collegeboard.org/register/sat-code-search).

After Registration

You may also fill out the form online up to nine days after you take the exam. If you wait after those nine days, you will be charged extra to send the reports. Please remember that an additional week may be needed for the score recipients to process your scores once they receive them. There is a fee for sending score reports after registration.

NOTE: For FREE SAT test prep register at this website: www.khanacademy.org.

The Canadian Application Process



There Are Two Ways to Apply to Canadian Universities – These Depend on Which Province the University is Located In:

- 1. Ontario University Application Centre, or OUAC (**www.ouac.on.ca**): OUAC serves as a universal application system for students to apply to schools in Ontario. Students only need to submit one application to apply for many Ontario universities. These include:
 - Toronto Metropolitan University (formerly Ryerson University)
 - University of Toronto
 - University of Waterloo
 - Wilfred Laurier University
 - Western University
 - University of Ontario Institute of Technology (UOIT)
 - Ontario College of Art and Design (OCAD)
 - McMaster University
 - York University
- 2. For universities outside of Ontario, students must go to the individual universities' websites to apply or Apply BC. These include, but are not limited to:
 - University of British Columbia (both campuses)
 - University of Alberta
 - McGill University
 - Mt. Allison
 - University of Victoria
 - Simon Fraser University

Application Components

- Ontario university applications only require basic information initially. They do not require essays or recommendation letters at first.
- However, upon receiving this basic application, the university may require you to write additional essays, provide a portfolio or submit recommendation letters.
- Canadian universities do NOT require the SAT, ACT or any other standardised test scores.

Application Timeline

- Students may start applying in November
- It is preferred for students to submit their applications by 15 January
- Decisions are rolling, meaning they come out when your application has been reviewed

Huron University Scholarship Programme



Background

The Aga Khan Schools (AKS) and Huron University have strongly aligned missions and values. This includes a commitment to pluralism, social justice, the enhancement of civil society and a desire to increase access to high quality education.

Therefore, a partnership between Huron University and AKS offering the International Baccalaureate (IB) Diploma Programme (DP) was formed to promote opportunities for AKS graduates to obtain an exceptional post-secondary education, an education that is consistent with the standards, values and principles of AKS. Both parties seek to develop a cooperative relationship between Huron University and educational institutions supported by the Aga Khan Development Network.

Huron University is enriched by attracting high-potential international students who bring their talents, values, resources, and global experiences to its London, Ontario campus. Students at AKS come from a wide range of backgrounds and are admitted based on their promise, good character and serious intent, regardless of their families' ability to pay. Given the core capabilities and high-quality education of AKS graduates, they are attractive prospects for Huron University.

What is the programme?

This programme awards eight scholarships annually for AKS IB graduates to attend Huron University to pursue an undergraduate degree. The scholarship covers full-time studies, to a maximum of four years.

The Scholarship Programme is divided into two streams:

Stream 1: "The Full Scholarship Programme": Each year, Huron undertakes to award a scholarship in form of a waiver corresponding to the tuition fees payable as well as residence and living expenses, for an undergraduate degree programme to one AKS highly-performing graduate who is on high financial aid at an AKS IB DP Academy/School. AKS is responsible for the visa and travel expenses for the awardee to reach Canada; Huron covers all related educational and living expenses thereafter during the degree programme.

Selected AKS graduates must meet Huron's admission criteria and language proficiency requirements.

Eligibility for the programme(s) would be for full-time studies, to a maximum of four years of a full-time university undergraduate degree.

Stream 2: "The Tuition Waiver Programme": Each year, Huron undertakes to award a scholarship in the form of a tuition fee waiver corresponding to a reduced annual tuition and ancillary fee payable of CAD \$15,000 for any undergraduate degree programme at Huron. This will be awarded to one AKS highly performing graduate in financial need, from each of the following campuses:

• One AKS graduate from the Aga Khan Academy Dhaka in Bangladesh

- One AKS graduate from the Aga Khan Academy Hyderabad in India
- One AKS graduate from the Aga Khan Academy Maputo in Mozambique
- One AKS graduate from the Aga Khan Academy Mombasa in Kenya
- One AKS graduate from the Aga Khan Academy, Nairobi in Kenya
- One AKS graduate from the Aga Khan Mzizima Secondary School, Dar es Salaam in Tanzania
- One AKS graduate from the Aga Khan High School, Kampala in Uganda

Students under the "Tuition Waiver Programme" shall assume all transportation costs and living expenses (room and board, books, stationery, incidental costs) during their studies at Huron, as well as the reduced annual tuition fee of CAD \$15,000.

Selected AKS graduates must meet Huron's admission criteria and language proficiency requirements.

Eligibility for the programme(s) would be for full-time studies, to a maximum of four years of a full-time university undergraduate degree.

Who can apply?

Eligible students are current DP2s and prior-year graduates who are completing a gap year. The programme is only open to IB students. Students currently matriculated at a university are ineligible to apply. To be academically eligible for these scholarships, students will need a predicted IB DP result of 35+ (including bonus points for extended essay and theory of knowledge).

To be eligible for **STREAM 1** (tuition + living expenses bursary), students must demonstrate significant financial need; they must currently receive at least 80% financial aid at their School/Academy. Each applicant's financial background will be validated to ensure eligibility, and students and their families will be expected to confirm that their financial circumstances have not changed for the better since the last review of financial aid eligibility. In addition, Huron University reserves the right to audit the financial need of scholarship recipients.

The **STREAM 1** programme is also open to children of faculty and staff who, based on family income, would be eligible to receive greater than 80% financial aid at their secondary school. The programme is also open to students who have received financial aid from an outside source (non-family), as long as they can provide proof of financial need at greater than 80%.

To be eligible for **STREAM 2** (tuition discount only), students must demonstrate strong academic performance and some financial need. This scholarship is to be awarded to students who will be able to furnish their own non-academic expenses as well as reduced tuition amount.

Students interested in either **STREAM 1** or **STREAM 2** scholarship opportunities, and who meet the above criteria, must apply to Huron University and be admitted. Only students who have gone through the application process and been admitted to Huron University will be considered. AKS' aim is to maximise access to universities for as many meritorious students needing financial support as possible. To that end, we expect and will encourage students to apply for all scholarship programmes for which they qualify in Canada and elsewhere worldwide.

How to apply?

For the **STREAM 1** scholarship, students will need to apply to Huron as well as complete a separate scholarship application.

For the **STREAM 2** scholarship, all eligible students who apply to Huron will be considered. Students interested in this scholarship should also provide a personal statement (maximum of 650 words in length).

The process to award these scholarships will take place in March; however, students need to apply to Huron by 1 February so that they are admitted in time for consideration. To do this, they should complete the application, which can be found at: **huronatwestern.ca/future-students/ international/internal-application**.

To minimise all financial barriers for students who are applying, Huron has created a dedicated application fee waiver exclusively for AKS applicants. You can use the application fee code 1863 at the end of the application form to waive the application fee. Once the application is submitted, please email all supporting documents, including predicted IB DP results to Huron's Director of International Recruitment Moustafa Ezz at **mezz@huron.uwo.ca**.

How are recipients determined?

The Huron Scholarship Committee will convene to select scholarship recipients. The committee will review each eligible student's university application materials along with his or her financial need, academic performance, leadership and service. The supplemental scholarship application will be used along with the Huron application to determine **STREAM** 1 recipients. The Huron application and personal statement will be used to determine tuition waiver **STREAM 2** recipients.

Timeline

1 FEBRUARY – The latest date by which students must submit a complete application to Huron University, including any supplemental scholarship applications and documents, in order to be considered for this opportunity. Please note that admission offers are made at different times throughout the processing cycle, depending on the university and programme. Once an application file is complete, Huron will attempt to render a decision as soon as is practical. The University will communicate offers of admission, including terms of any conditional offers and appropriate response instructions, directly to candidates.

In the event a student is required to make a deposit to hold his or her place prior to the determination of scholarships, he or she should speak with the university counsellor who can communicate with Huron directly about the deposit.

Early March - The scholarship committee will make final decisions by early March. Those decisions will then be shared with applicants.

The Australian Application Process



There Are Three Ways to Apply to Australian Higher Education Institutions:

Direct application: Students from outside of Australia can apply directly to an institution, following that institution's application procedures. In this case, students must fill out separate applications for each course and institution to which they are applying.

Education Agents: Students can also apply through a licensed Australian education agent. There are various agents in Australia, and each institution might be partnered with one or several of these agents. Institutions typically list which agent(s) they partner with on their websites. Agents help students put together their applications and supporting documents and send the application materials to the institution(s). Students might choose to work with agents if they need help with the admissions process, obtaining student visas or preparing to study in Australia. IDP Education is one of the largest agent organisations and is co-owned by 38 Australian universities.

Tertiary Admissions Centres: Finally, there are offices called Tertiary Admissions Centres (TAC) that process applications to a number of institutions within a particular state or group of states. Check the individual TAC sites to see which institutions they cover. TACs provide students with relevant application information, as well as facilitate the application and offer processes. Some institutions might not accept a TAC's international application process, so international students should check whether the course they are interested in encourages direct application from international students.

Choosing an Area of Study

To study at an Australian university, students typically apply to specific courses within a university. A course is a particular area of study, such as psychology or biology, and most classes a student takes will be related to this course. Thus, it is important that applicants are clear about what they would like to study at the time of their university application.

Information for IB Students

The IB Diploma is recognised by all major tertiary institutions in Australia. Some universities offer advanced placement, credit and bonus schemes for DP students. Most Australian higher education institutions accept IB Diploma results as an equivalent to an Australian Year 12 qualification, and students' IB results will be used as a ranking system.

Anticipated, Predicted and Final IB Scores

Due to the application timeline, offers may be made based on predicted IB scores submitted directly by the student's school to the university or by predicted IB scores the student's school submits to the IB and the IB in turn reports to the university. To confirm an offer, final IB results may need to be submitted either to the TAC or directly to the institution.

Receiving and Accepting Offers

After applying students might receive offers from the university directly or through a TAC, depending on how they applied. Offers can be unconditional, meaning the student has been accepted to study at the institution. Conditional offers are contingent upon the student fulfilling certain conditions, such as a minimum number of points for IB Diploma results and a minimum score on specific IB subjects. A university might choose to decline an application rather than giving an offer.

Once final IB results have been sent to the institution and the requirements of conditional offers are met, students must respond to the offers and pay the required fees by the set deadline. At this point, students are officially enroled in a course and on track to begin study at the institution. There are several deadlines and fees throughout this process, so it is important for students to be aware of important dates and communications with the institution or TAC.

Where Do Students Apply?

Over 85% of international transcripts have been sent to just 10 universities. All 10 are ranked in the top 300 universities by the QS World University Ranking, and seven are in the top 100.

University	Undergraduate Enrolment	Global Ranking	Average DP Score
Australian National University	8,000	27	34
Macquarie University	22,000	214	29
Monash University	40,000	58	32
Royal Melbourne Inst. of Tech	23,000	223	30
University of Adelaide	16,000	108	31
University of Melbourne	22,000	37	35
UNSW Australia	28,000	43	34
University of Queensland	35,000	47	32
University of Sydney	28,000	38	34
University of Western Australia	16,000	93	34

The Portuguese Application Process



Portuguese System of Higher Education

Educational institutions in Portugal are divided into traditional universities and polytechnic schools that provide more practical and profession-oriented training. Both types of institutions have public and private counterparts spread across Portugal. There are currently 14 public universities and 36 private universities in Portugal, with 20 public polytechnics in Portugal and 64 private polytechnics. Note that public universities in Portugal are less expensive and more selective.

Polytechnic universities provide vocational, career-based training in fields such as nursing, education, accounting and healthcare, whilst degrees in medicine, law, natural sciences, economics or psychology are offered by universities. There is also some crossover with fields of study including engineering, technology, management, education, sports and humanities being taught in both university and polytechnic systems. Generally, if you're looking to pursue a more general overall education, you should look towards studying at universities in Portugal, whilst students pursuing their studies in a more practical or hands-on field should apply for a polytechnic university.

Both universities and polytechnics confer bachelor's degrees in Portugal. In the polytechnic system, the completion of a bachelor's certification requires 180 European Credits and usually consists of six semesters, or three years of study. At Portuguese universities, depending on your programme you may be required to obtain between 180 and 240 European Credits, usually six to eight semesters or three to four years of study.

How to Apply

When applying to public universities in Portugal, you must first get your upper secondary school studies and your school leaving certificate officially recognised as you will have to present these documents during the application process. This will likely involve official translation of your credentials into Portuguese and official recognition of your secondary studies at the Portuguese embassy or consulate in your home country or at your country's embassy or consulate in Portugal. Note that Portuguese universities will generally convert IB points to Portuguese entry requirements, and it is important to review the requirements for the programmes you hope to pursue.

In addition, for applications to public universities, there are other required documents that need to be translated into Portuguese and may include:

- a. Birth certificate
- b. Teacher reference letter
- c. High school diploma
- d. Transcripts
- e. Letter of intent (why you want to attend)
- f. CV or resume
- g. Proof of Portuguese language proficiency
- h. Financial statements
- i. 2-4 photos
- j. Passport

There are typically two rounds of applications for students in Portugal as courses can begin either in the fall or spring semesters. You should check with your chosen institution as deadlines can differ. You should receive a response from the university six to eight weeks after the application deadline.

For studies at the undergraduate level, applications to Portuguese universities are made through the centralised online portal *Candidatura Online*. Applicants may select six universities to apply to and rank them in order of preference.

Each year, the Portuguese Ministry of Education publishes the number of study places (vagas) available at public and private universities and polytechnics. Students are then ranked on their secondary school grades for access to limited places. It is therefore worth checking the minimum passing grade for your chosen institution/course before applying.

Language Requirements

At the bachelor's (undergraduate) level, most Portuguese universities only offer courses in Portuguese. A Portuguese proficiency test is usually an entry requirement for bachelor's programmes. Most higher education institutions will require a minimum proficiency corresponding to the B1/B2 level.

Language requirements can vary significantly between institutions and between programmes. Contact the International Office or the Admissions Office at your institution to confirm that you meet the language requirements for the programme you're planning to apply to.

Costs

Higher education institutions in Portugal independently choose how much they want to charge both national and international students, and there is no cap on tuition (propinas) for Portuguese universities and polytechnics.

Public University Tuition in Portugal

Public universities have affordable tuition fees, ranging from €1,000 to €2,000 per year for EU/ EEA students. For non-EU/EEA students, this tends to be slightly higher, between €3,000 and €5000 per academic year.

Private University Tuition in Portugal

For private universities in Portugal, tuition fees can cost between \in 3,000 to \in 12,500 per academic year for both EU/EEA and non-EU/EEA students.

Housing

Portugal offers a variety of housing options for international students, from university-owned residences, private apartments and student halls run by private companies. The average prices for student housing and accommodation options are:

University-owned student residence halls

Averaging from €400 per month (sometimes lower depending on location)

Renting a private room or apartment

Starting from €400 per month in Lisbon, and €300 in Porto

Student halls run by international operators:

Starting from €595 per month for a standard studio room

Budgeting

It is suggested that students budget €600-800 per month for overall living expenses

Working Whilst in University

Non-EU nationals must first secure a Portuguese student visa and a residence permit. Once permits are secured, students are allowed to work 20 hours per week during the semester and full-time during breaks.

Top Ranked Universities in Portugal:

- University of Lisbon
- University of Porto
- NOVA University Lisbon
- Catholic University of Portugal
- University of Coimbra

The European Application Process



Students wanting to study in English will typically consider English-speaking study destinations like the UK, the US, Canada and Australia. However, many of the options in these popular locations can be expensive, particularly for international students. For students concerned about costs, or who would like to consider alternative options for other reasons, many nations in Europe offer a range of English-language programmes, even in countries where English is not the local language. Until recently, English-taught courses in non-English speaking countries were rare, particularly at the bachelor's level, but there has recently been a dramatic increase in the number of English-taught bachelor's degrees available.

NOTE: Whilst studying in Europe can often be very affordable, there are additional costs to consider. Tuition fees at public universities are generally low, but students must make sure to account for the costof living, which includes housing, meals, transportation and other expenses.

NOTE: There are multiple ways to apply to universities in Europe. Application procedures may vary by country, institution and type of programme. It is critical to conduct significant research on European options, including being knowledgeable about requirements, costs, deadlines and application processes.

Below is a sampling of different European nationalities and what to expect in terms of applying as an international student.

France

Because the French government subsidises higher education, its cost for students is relatively low. Non-EU/EEA students can expect to pay annual tuition fees of €2,770 per year at the bachelor level. Whilst most courses are taught in French, there are some courses such as international business that are taught in English. For more details refer to the official website: https://www.campusfrance.org/en

Germany

Around 70% of Germany's population speaks English, and German universities offer some undergraduate level, English-taught courses. There are no tuition fees for most undergraduate degrees at public universities in Germany. Private universities in Germany will charge tuition fees, but these are often still less than the international average. In order to find out more about studying in Germany in English and the costs of studying in Germany, the official website offers a searchable database of programmes: www.study-in.de/en

The Netherlands

The Netherlands has become one of the most popular non-UK European university destinations for AKS graduates, and for good reason. Approximately 90% of Dutch residents are English speakers. There's also an appealing array of English-taught courses in Holland. For example, most of the programmes at Maastricht University (undergraduate and postgraduate) are taught in English. In fact, it was one of the earlier international universities to adopt an Englishdominant curriculum. Almost half of students at Maastricht are international students, which creates a vibrant multicultural environment. The Netherlands also offers a wide range of different university environments, from large comprehensive research universities, to topranked technical programmes, to smaller liberal arts offerings found in University Colleges. Most Dutch bachelor's degree programmes last three years.

Although tuition is not free in the Netherlands, fees are much less than the average for Englishspeaking countries. Non-EU can expect to pay between €6,000 and €15,000 per year, per year, depending on subject. The government agency Study in Holland offers a searchable database of available courses: **www.studyfinder.nl**

Austria

Teaching in Austria is mostly conducted in German, but there are some programmes available in English. This is another country with a high percentage (73%) of English speakers. Students from non-EU countries can expect to pay €726.72 (~US\$855) per semester. The Studienwahl website has a search tool to help students find a course taught partially or fully in English: www.studienwahl.at/en

Sweden

Nearly 100 international bachelor's programmes are taught in English in Sweden. University is free for Swedish citizens and citizens of EU countries. However, non-EU students pay fees. These are set by each university; students can expect to pay somewhere between €8,000 and €12,000 (around US\$9,830-23,350) per year depending on subject and degree level. The official website offers more information: **studyinsweden.se**

Finland

Finland is another destination worth considering to study abroad in English. Finnish institutions provide over 400 courses in English, and there are no tuition fees for EU students. Non-EU students pay tuition fees of approximately €5,000-20,000 (~US\$5,900-23,550) per year. Again, there are many English language speakers among the nationals of this country (70%). English language courses are more common at universities of applied sciences and polytechnics, and only a small number of English-taught courses at bachelor's degree level are available at general universities. A database of English courses can be found on the following website: studyinfo.fi/wp2/en

Norway

Most degrees in Norway are in the 80,000 NOK to 150,000 NOK range (US\$8,000 to US\$15,000). Most of Norway's English-taught programmes are at the master's level and the vast majority of Norweigan residents know English. At the University of Oslo (the country's highest ranked university) there are a wide range of English-taught programmes at all study levels. Students will still need to pay a student welfare organisation fee each semester, which is typically no more than NOK600 (~US\$75). www.studyinnorway.no/study-in-norway

Denmark

Although most teaching in universities in Denmark is conducted in Danish, there are internationally recognised programmes taught in English, and 86% of the country's residents can speak English. You can find study programmes in English via the study in Europe website. Students from outside the EU/EEA, will be required to pay fees, which on average cost €6,000-16,000 per year (US\$7,070-18,850). studyindenmark.dk

Greece

Around half of Greece's citizens can speak English. Whilst teaching at universities is mainly in Greek, specialised study programmes are also available in English at both undergraduate and postgraduate level. Students from non-EU countries will pay around €1,500 (~US\$1,770) per year, often including course textbooks. **www.studyingreece.gr**

To help you plan your budget and make wise decisions on where to study and which country provides the best tuition according to your budget, below is chart of the tuition fees of the countries compiled by the website: **www.studyeu.org**

Use the data in the table below to compare tuition fees between public European universities and colleges.

Country	Tuition Fees For International Students (Estimates)					
Austria	Non-EU students pay €726.72 per semester and non-degree seeking students have to pay a tuition fee of €363.36 per semester.					
Belgium	Non-EU students have to pay full tuition fees. For example, non-EU students will pay 890 to up to €4,175 per year for institutions in the French community.					
Cyprus	Non-EU students have to pay full tuition fees, starting at approximately €305 per year.					
Finland	Non-EU students have to pay tuition fees that usually range from €5000 to €20,000 per year depending on the programme.					
Germany	Studying in public universities in Germany is tuition free. Non-EU students may be charged tuition fee if the language of study is not German.					
Hungary	Tuition fees vary depending on the school and study programme. Usually, non- EU students have to pay a tuition fee of approximately €3000 to €5,000 per year.					
The Netherlands	Non-EU students have to pay full tuition and registration fees.					
Norway	Most programmes are between US\$8000 to US\$15000.					
Poland	Non-EU students have to pay full tuition fees, starting at approximately €2,000 per year.					
Romania	Non-EU students have to pay full tuition fees, starting at approximately €1,200 per year.					
Sweden	Non-EU students have to pay full tuition fees, starting at approximately €9,700 per year.					

The Asian Application Process

Many students seeking a university course taught in English will initially pursue higher education in typical English-speaking countries – the UK, the US, Canada and Australia. Many of these popular English-speaking study destinations gravitate towards the expensive side though, particularly for international students. If you're concerned about costs, or simply like the idea of studying somewhere different, read on for a selection of alternative destinations where you can study abroad in English and maybe save some money at the same time. In fact, many nations in Asia offer a range of English-language programmes, even in countries where English is not the official language.

NOTE: There are multiple ways to apply to universities in Asia. Application procedures may vary by country, institution and type of programme. It is critical to conduct significant research on different options, including being knowledgeable about requirements, costs, deadlines and application processes.

Below is a sampling of different Asian nationalities and what to expect in terms of applying as an international student.

Hong Kong

Hong Kong, located to the southeast of the mainland of China, is an international city where both English and Chinese are official languages. The city was a British colony from 1842 to 1997; then China assumed sovereignty of Hong Kong. One of the world's leading international financial centres, Hong Kong mixes eastern and western cultures, with English widely used in both daily life and higher education – almost all university-level teaching is conducted in English. The city itself is a vibrant cosmopolitan melting pot that offers a unique setting for university studies.

In Hong Kong, there are 21 local degree-awarding institutions (nine publicly-funded and 12 privately-funded ones), and undergraduate degree programmes last four years.

As an international student, your tuition fee of studying in Hong Kong varies according to your level of study and your choice of programme. Of course, other than tuition fee, you need to allow for other expenses during your study, for example, course materials, examination fee, and graduation fee, etc. Normal ranges of study-related expenses are as follows:

Item	Amount (HK\$/US\$) (per year)				
Tuition fee (for non-local students)	НК\$90,000-НК\$265,000	US\$11,500-US\$34,000			
Accommodation • Hostel • Rental for flat (with one bedroom)	НК\$15,000-НК\$45,000 НК\$96,000-НК\$180,000	US\$1,900-US\$5,800 US\$12,600-US\$23,000			
Living expenses	Approx. HK\$50,000	Approx. US\$6,400			
Miscellaneous	Approx. HK\$15,000	Approx. US\$1,900			

International students are welcome to apply for the following scholarships and awards offered by the Hong Kong government:

- The Hong Kong Special Administrative Region Government Scholarship recognises the achievements of outstanding local and non-local students studying in the eight University Grants Committee-funded universities, the Hong Kong Academy for Performing Arts, and the Vocational Training Council. The scholarship is HK\$80,000 (approximately US\$10,300) per year for non-local students. Additionally, up to ten scholarships are offered to first-year non-local full-time students from ASEAN countries, India and Korea, who are enrolled in publicly-funded degree programmes in Hong Kong. The scholarship covers the full tuition fee of the awardees.
- The Self-financing Post-secondary Education Fund provides scholarships to outstanding local and non-local students pursuing full-time locally-accredited private sub-degree or bachelor's degree programmes. The scholarship is HK\$80,000 (approximately US\$10,300) per year for non-local recipients of Outstanding Performance Scholarship.

In order to find out more about studying in Hong Kong and the costs of different programmes, refer to the official website that offers comprehensive information: **www.studyinhongkong. edu.hk/en**

Singapore

A vibrant and multicultural city state, Singapore includes some of the most prestigious universities in the world, with Nanyang Technological University (NTU) and Singapore National University both ranked among the top 15 in the QS World University Rankings. If you want to study in English in Singapore, the good news is that English is one of its official languages, with around 80% of the population fluent, and it's also the official language of instruction at universities. However, costs in Singapore are relatively high – you can expect to pay around US\$10,000 per year for tuition fees, and the high standard of living is matched by high living costs.

To learn more about educational options in Singapore, the Ministry of Education offers a comprehensive website: **www.moe.gov.sg/education/post-secondary**

Malaysia

Malaysia is quickly becoming a popular study destination for international students, and has recently invested heavily in the higher education sector, for example by welcoming international branch campuses, which are run by universities based in other countries. Existing branch campuses include those operated by the UK's University of Nottingham and Australia's Monash University. However, the country's own universities also offer many rigorous programmes in a great range of academic disciplines.

English is the language of instruction at private colleges and some government universities, and is also commonly used among Malaysians. One of many reasons why international students choose Malaysia is because of its cost-effective, high quality tertiary education. The cost of living for international students in Malaysia is as low as US\$5,000 per year. For more information on studying in Malaysia, visit the official website: **www.studymalaysia.com**

Taiwan

Another country with a growing number of international students choosing to study in English is Taiwan, in which the language is widely spoken and understood. Keen to attract international students, universities in Taiwan are increasing the number of degree courses taught partly or entirely in English. There are currently 41 universities offering 121 English language programmes, which you can search for via the Study in Taiwan website. The country's highest-ranked university, National Taiwan University (ranked joint 76th in the world), has tuition fees starting at US\$4,000.

The following website includes more information, including a comprehensive listing of programmes: www.studyintaiwan.org

Japan

The Japanese government is looking to increase the number of international students pursuing higher education in Japan and has begun creating initiatives to make that goal a reality. Japan is offering increasingly more undergraduate programmes taught in English, as well as additional support services for international students. In Japan, typical undergraduate programmes will last four years. However, the cost of attendance can still be prohibitively expensive. Public universities may cost around US\$9,000 per year, whilst private institutions will cost significantly more. To attract strong students, the government has made many scholarships available. Also, living expenses in Japan can be very high, particularly in urban areas.

More information can be found on these official websites: www.studyjapan.go.jp/en tgu.mext.go.jp/en

The South African Application Process



Higher education in South Africa generally consists of two kinds of universities: comprehensive universities, such as the University of Pretoria, the University of Cape Town and universities of technology, which focus on more specialised technical programmes, such as Durban University of Technology.

South Africa currently offers 23 public higher education options: 11 traditional universities offering theoretically oriented degrees; six universities of technology offering vocational oriented diplomas and degrees; and six comprehensive universities which offer both.

According to the QS World Rankings, the top five universities in South Africa for undergraduate studies are:

- University of Cape Town
- University of Witwatersrand
- Stellenbosch University
- University of Johannesburg
- University of Pretoria

If you study in South Africa, it will usually take three years of full-time study to complete a bachelor's degree but some programmes, such as engineering, architecture and medicine, will be longer. The academic year operates on a Southern Hemisphere system, and is split into two semesters, the first from early February to early June, and the second from mid-July to late November.

Applications for entry are handled by the university to which you are applying. Each university has minimum entry requirements, and the IB is widely recognised by South African universities. Applications typically open in March-May, and the application closing dates (deadlines) vary significantly by university and programme of study. However, it is best to submit applications early, as programmes can fill.

Admission requirements will vary depending on the university and the course you're applying for. For specific details of the admission requirements for a particular course, visit the university website; if still unsure, contact the university directly to check your eligibility.

Tuition Fees in South Africa

Tuition fees at universities in South Africa vary widely depending on the university, study level and subject of study. You may also find fees are charged per course module, varying slightly depending on the specific classes you take.

If you're a student from a Southern Africa Development Community (SADC) member country (listed below) you'll be eligible to pay the same tuition fees as South African students, rather than the international fee level.

SADC MEMBERS: Angola, Botswana, Comoros, Democratic Republic of Congo, Eswatini, Lesotho, Madagascar, Malawi, Mauritius, Mozambique, Namibia, Seychelles, South Africa, Tanzania, Zambia, Zimbabwe.

SADC citizens pay the local tuition rate, plus an international registration fee which is typically less than US\$500.

SADC TUITION: On average, the first year of a degree in South Africa costs approximately R62,000 or US\$3,500 approximately. Beyond that cost, students must factor in the cost of living.

HOUSING: Prices for residences vary significantly, but a working annual average for housing (not factoring in meal plans) is approximately R70000, or approximately US\$4,000.

Non-SADC students can expect to pay around twice the tuition fees of local South African and SADC students.

Living Costs in South Africa

Living costs are relatively inexpensive, especially when compared to countries such as the US, the UK or Canada. On average, you'll need around R102,000 (~US\$7,300) a year to cover accommodation, food, travel and other expenses.

Many students will live in university residences with an all-in catering option so additional costs are for social activities.

Working Whilst Studying

If you are on a student permit you are allowed to do part-time work that does not take up more than 20 hours of any week.

Scholarships

Many South African universities offer their own scholarships and bursaries for international students at various levels of study, based on academic merit and/or financial need. Details will usually be listed on the university website. Incoming students may be automatically considered or may need to submit a separate application.

Financial Aid and Scholarships

First of all, every school will have its own financial aid policy, especially regarding international students. You MUST do your research. Don't assume that if a school says it is "needs blind" that this applies to you – check for specific information on international student admissions. Generally there are two types of financial aid: need-based and merit-based. When you are awarded need-based financial aid, the university or scholarship committee looks at your family's financial circumstances to determine your eligibility for aid. When you are awarded merit-based aid, the university or scholarship committee looks at rother appealing characteristics and offers you scholarship to entice you to attend their particular school. Some scholarships are both need-based and merit-based.

Key Terms

Expected Family Contribution (EFC):

This is the amount that a university expects a family to pay towards the cost of education. The university determines a family's EFC by evaluating a family's income, assets and other relevant information. Generally speaking, an EFC is the amount that a family can be reasonably expected to pay for the cost of education, given the family's financial profile. The EFC is used in calculating how much need-based financial aid a student may be eligible to receive.

Need Aware Admissions:

The school will take into account your financial situation when evaluating your application.

Need Blind Admissions:

The school will, supposedly, not take into account your financial need when admitting you.

Meets 100% of Demonstrated Financial Need:

If you are admitted, the college or university will help you get to their school. However, keep in mind that the amount of aid they offer you is what they think meets your needs, not how much you request. Most of the schools that do this are private institutions.

Grants:

Also called gift aid, grants do not have to be repaid and you do not need to work to earn them. Grant aid usually comes from governments or individual colleges. At US schools, non-US citizens are not eligible for US federal or state grants, but still may receive grants from the university.

Scholarships:

Like grants, scholarships are basically free money. Scholarships can be given by schools, organisations, people, governments, businesses, etc. AND scholarships can be for ANYTHING; they don't have to be based on financial need. For example, there might be a scholarship for "Students from Sub-Saharan Africa" or "First generation students from Bangladesh." Check what scholarships the school offers (i.e. "President's Scholarship" or "Merit Scholarship") and do an online search for other scholarships for people like you. Students may have to submit an extra application in order to be considered for scholarships at universities. Some scholarships require that the student be nominated by the school as a candidate, whilst others are open for all students to apply to.

Loans:

Loans are a last resort, but a reality for most college students. The majority of college students, particularly in the US, end up with loans - that is just the way it is. Even if you receive financial

aid, you may need to borrow money. Educational loans allow you to borrow money and then pay it back gradually after your graduate.

Work Study or On Campus Jobs:

Every school will have a different policy regarding work for international students, but most campuses DO offer opportunities. However, working may be limited to ON CAMPUS jobs. For example, international students at Bowdoin College in the US can work in the campus library or bookstore, just like domestic students. Since students will be making minimum wage or more, this is a great way to cover living expenses. Also, when a student is offered "work study" as part of a financial aid package in the US, that amount is what a student is expected to earn over the course of the year. Being offered "work study" on a financial package does not mean that you are guaranteed a job; rather, you must find a job and work regularly at an hourly wage. Also, in the US work study receive the funds in a paycheck as they earn them, based on hours worked, just like a normal job. These earnings are generally meant to help with the day to day expenses that students have and are not meant to cover large costs like tuition and housing.

Financial Aid Gap:

When a university does not provide enough financial aid for the student to attend, there is a gap. Many students seek outside funding to try to fill this gap. However, outside funding for international students is very rare and is often awarded only in small amounts.

Sample Financial Aid Award: University of Pennsylvania (Penn)

Your Financial Aid Resources		
Amy Gutmann Endowed Scholarship Penn Grant Total Grant/Scholarship	US\$10,000 US\$50,000 US\$60,000	 The grants and scholarships shown reflect our calculation of your demonstrated financial need. Grant/scholarship funding does not need to be repaid.
Work Study	US\$3,000 ·	• Work study funding is listed separately, as the funds are not applied to your bill. Available
Total Financial Aid	US\$63,000	 jobs are listed on the Student Employment Office website and student workers are paid directly each week during the academic year. If you are receiving an outside scholarship or tuition benefit, that will appear here.

Your Net Cost for 2022-2023		
Total Net Cost	US\$12,203	• This is the amount your family can expect to contribute toward your billed and unbilled expenses over the course of the academic year.
Your Cost of Attendance		

Tuition and Fees Housing Dining Total Direct Costs	US\$55,584 US\$10,200 US\$5,416 US\$71,200	 Your cost of attendance is based on attendance for one academic year. Direct costs are charges that are billed by Penn. Indirect costs are other variable expenses
Books and Supplies Transportation Personal Expenses Total Indirect Costs	US\$1,318 US\$896 US\$1,890 US\$4,103	for college that are not paid directly to Penn. The amounts shown are estimates that will help you plan. Most students use summer or school year earnings to pay for these expenses.
Total Cost of Attendance	US\$75,303	

Your Expected Family Contribution									
Parent Contribution	US\$9,303	Your parent contribution reflects our							
Student Summer Savings Student Assets Student Contribution	US\$3,000 US\$0 US\$3,000	assessment of your family's ability to contribute toward educational costs, and is based on our current understanding of your family's financial situation.							
Expected Family Contribution	US\$12,303	 This student contribution includes expected summer savings and a contribution from existing student asset if applicable. 							
		 Students and families may choose to take out a student loan to cover all or part of their expected contribution. 							

Forms and documentation required for financial aid

In order to determine your eligibility for need-based financial aid, universities request information about your family's finances such as tax information, as well as other documentation of your family's income and assets.

CSS Profile and ISFAA:

In the US, the CSS Profile form is often used by private colleges and universities to evaluate how much a student will need in financial aid. The ISFAA is another form that is sometimes used and serves a similar purpose. Both applications, distributed by the College Board, allow students to apply for financial aid. The CSS Profile is much more detailed than the ISFAA. Whilst ISFAA can be filled out offline and later sent to colleges or universities via email, the CSS Profile needs to be filled out online. Each CSS Profile costs a fee, varying from year to year, but ISFAA is free of cost. It is important to check the financial aid website of each college or university you are applying to, in order to determine the process, forms and documents required to complete your application for aid.

Required Documentation:

To apply for need-based financial aid, you must submit verification of family income and assets, such as:

- Income tax statements
- Salary statements/slips and bank statements
- Annual tax and other mandatory deductions from salary
- Savings, mutual funds, and stocks related summaries
- Income statements of businesses owned, part holding in companies
- Bills (estimate of annual food, utility, medical bills)
- Estimate of costs spent on education of student and siblings
- Estimate of any scholarships or earnings of the student
- Parents who do not file a tax return should submit documentation of their income, such as a letter from an employer

The CSS Profile Form:

If you are applying for financial aid at private US universities, you will likely have to complete the CSS Profile form including a certification of finances form. You can fill out the CSS Profile by signing up on the College Board website, which includes detailed instructions. When you sign up choose the year that is relevant to the first year of your university studies.

- Students register for the CSS Profile service online and indicate the colleges to which they will apply.
- Based on registration information and college choices, each student receives a personalised CSS Profile application online.
- Once submitted, the application is processed by the College Board and an electronic data file containing the student application data is sent to each college.
- College or university financial aid offices may still request that you send individual copies of tax documents or income verification so it is critical that you follow all the steps outlined by each college/university.
- Many universities that use the CSS Profile will also request non-custodial parent information if your biological parents are divorced or never married. Talk to your university counsellor if obtaining this information will pose a problem. In some cases your counsellor can write a letter to waive this information.

IDOC:

Many schools requiring the CSS Profile will want you to submit documentation using IDOC, the College Board's document imaging service that is used to collect and process these supplemental materials. IDOC gathers tax and other documents and then sends the images electronically to colleges and universities. Schools then use the data, along with the information reported on the financial aid applications, to determine each student's eligibility for financial aid.

Students who need to submit documents to IDOC will receive an email with a link to the IDOC site from the College Board. Many will also be notified of the requirement on their Profile Acknowledgment. Students will need to sign in to the IDOC website and then fill in the requested information and upload the required tax forms in JPEG, TIFF or PDF format. They may also opt to print a cover sheet and submit documents via courier. Students may be asked questions about their household members and may be required to complete school-specific financial aid forms. The IDOC website notifies students of the specific documents required, the status of documents already submitted, and all deadlines.

INTERNATIONAL STUDENT CERTIFICATION OF FINANCES 2023-24

The purpose of the *Certification of Finances* is to help colleges and universities obtain complete and accurate information about the funds available to international applicants who want to study in the United States. Strict government regulations, rising education costs, and economic conditions have made verifying the financial resources of international applicants essential. Institutions do not have the option of deciding whether to verify the financial resources of their international applicants; financial verification must be made prior to institutional issuance of a Certificate of Eligibility (Form I-20 or DS-2019).

This form is designed to standardize financial information provided by applicants to colleges, universities, and U.S. consuls. By completing this form and returning it to the college or university requiring it, an applicant, if admitted, may obtain that college's authorization and issuance of a Certificate of Eligibility (Form I-20 or DS-2019). If parents and/or sponsors are unable to obtain a bank official's verification, it is recommended that institutions forward a copy of the International Student Financial Aid Application to the family for completion. The institution should attach a copy of this certification to the Certificate of Eligibility. U.S. consuls scrutinize the statements of financial resources given by nonimmigrant visa applicants. This certification will help such officials make their decisions and expedite visa issuance.

I. Your Name				4. Date of Birth
🗆 Mr. 🗆 Ms. 🗆 Mrs. 🗆 Miss				
				Month Day Year
Family (surname)	Given (first)	Middle		
2. Permanent Address		5. Plac	e of Birth	(country)
		6. Cour	ntry of Cit	izenship
3. Mailing Address (if different from abov	e)	7. Expe	ected Visa	Туре
		🗆 F-1	. 🗆	G-2
		□ F-2	2 🗆	G-3
		□ J-1		G-4
		□ J-2		Н
		□ G-1	1 🗆	Other (specify)

8. Enter the expected amount of annual support from the sources listed below. Enter amounts in U.S. dollars. Please PRINT all entries. Use an additional sheet of paper for explanations, if necessary.

Student's Sources of Funds			ured port								roje Supp						
8a. Personal or Family Saving		2023				2	2024-	-25				5-26			20	26-27	,
	\$.00	\$.00	\$.00	\$.00
Name of Bank																	
Signature of Bank Official	Date																
Title																	
Name of Bank																	
Address of Bank																	
Official Certification of Sources of Funds and Amounts This is to certify that I have read the information furnished by the applicant on this form, that	: it is a tru	ie and :	accurat	e statem	ent, and	l that t	he fund	ds are av	ailable	and wi	ll be pr	ovided a	is indicate	ed.			
8b. Parents (Money available from sources other than savings.)																	
	\$.00) \$.00	\$.00	\$.00
Parent's Name													_				
Relationship	\$.00) \$.00	\$.00	\$.00
Parent's Name Relationship																	
Please describe the source:																	
Signature of Parent	Date																
	Date																
Address																	
Official Certification of Sources of Funds and Amounts This is to certify that I have read the information furnished by the applicant on this form, that	it is a tru	ie and :	accurat	e statem	ent and	l that t	he fund	ds are av	ailable	and wi	ll he ni	ovided :	s indicate	h			
8c. Sponsors (Money available from sources other than parents.)			iccurat	e statem	ine, and	i chae e		35 41 6 47	anabie		n be pi	onaca	is moleate				
	\$			Π.	00 \$.00	\$.00	\$	\square		.00
Sponsor's Name																	
	\$				00 \$.00	\$.00	\$.00
Sponsor's Name																	
Please describe the source:																	
Signature of Sponsor	Date																
Address																	
Relationship of Sponsor to Student																	
Official Certification of Sources of Funds and Amounts This is to certify that I have read the information furnished by the applicant on this form, that	: it is a tru	ie and :	accurat	e statem	ent, and	l that t	he fund	ds are av	ailable	and wi	ll be pr	ovided a	is indicate	ed.			
8d. Your Government																	
	\$.00 \$.00	\$.00	\$.00
Name of Agency Enclose a signed copy of your letter of award with this form.																	
τοται	_ \$	Π			.00 \$.00	\$.00	\$.00

9.	What is the present exchange rate of your country's currency to the U.S. dollar? (for example, 3,100 pesos = \$1)	13. What is the total amount of money you expect to have when you arrive at this institution?	\$.00
	=\$1	14. Do you plan to remain in the U.S. dur	ing the summer?
10.	Does your government currently impose restrictions on exchange and release of funds for study in the U.S.?	🗆 Yes 🔲 No	
	□ Yes □ No	15. If remaining in the U.S., do you plan t summer school?	o attend
	If YES, describe restrictions.	🗆 Yes 🔲 No	
11.	Do you have a source for emergency funds once you arrive in the U.S.?	16. What are the sources and amounts o available to you during the summer?	f support
	🗆 Yes 🔲 No	Sources	Amount
	If YES, name source.		U.S. \$.00
	Amount available in U.S. dollars \$.00		U.S. \$.00
12.	How will you pay for your transportation to the U.S.?		U.S. \$.00
			U.S. \$.00

17. A CERTIFICATE OF ELIGIBILITY (I I-20 or DS-2019) will not be auth until this form is completed and returned to the institution to wh you are applying. The institution v attach a copy of this form to you CERTIFICATE OF ELIGIBILITY. Bot form and certificate must be sho the U.S. consul to obtain a visa.	orized nich will r h the	Signature of Student I certify that the information on this form is true, correct, and complete. I understand that any misrepresentation may be cause for refusing or revoking admission.	Date Day	Month	
declaration and attached documents, if	SIGNATURE	OF FOR OFFICE USE ONLY			
appropriate, and approve issuance of a Certificate of Eligibility.		STITUTION		DATI	E

4

How Can I Get a Scholarship?

There are certain merit-based scholarships that require internal nominations from your particular school. Each campus has its own process for these scholarships, but in order to be considered, it is critical to follow the dates and deadlines that your university counsellors share with you. Some of these nominations require that you write an essay, or provide other supporting materials. In order for your university counsellors to put your name forth for any of the scholarships that require nominations, you must submit your materials to the University Counselling Office with the required documents by the deadline. For internally-nominated scholarships, a committee of administrators including the university counsellors will discuss the candidates and select the nominees. From there your school will send your names forth to the university as the school's selected nominations for the scholarship. The university, in turn, may send back a scholarship application packet which can include additional essay questions. You are welcome to ask the University Counselling Office for advice and feedback on such applications before submitting them by the university's deadline. Decisions about the scholarships are usually announced by mid-April.

The Scholarship Committee considers the following:

- Academic performance
- Letter of intent
- CAS portfolio; leadership and community service involvement
- General embodiment of the IB learner profile as an ambassador for the school

To begin researching scholarship opportunities, students can visit the following websites:

www.fundingusstudy.org www.unigo.com/scholarships www.iefa.org www.internationalscholarships.com

University Expenses and Budgeting

Living and studying abroad is an invaluable experience, providing students with the unique ability to learn about foreign cultures and traditions, earn a high quality education that is universally recognised, and gain an international education. These experiences often make the graduate well-rounded and competitive in today's globalised job market. It's also important to consider the costs involved. Budget early, list your expenses, plan out emergencies and make sure you've balanced your expenses with your ability to pay.

Please note that the costs of attending universities in various countries can vary tremendously. In fact, tuition amounts at the same university can vary greatly depending upon your chosen programme of study. Also the cost of living can vary significantly depending on the country and part of the country (a major city vs. a more rural setting) where your university is located. It is critical to budget accordingly and to be aware that there may be many fees beyond simply tuition, housing and meals. These expenses can add up. In order to avoid any surprises, be sure that you have all of the information and that you budget accordingly.

One of the biggest challenges any student faces when he or she goes off to university is creating and sticking to a budget. Now to that, add currency fluctuations, living costs, unforeseen circumstances and international travel and it becomes an even more complicated issue.

Below is a sample budget for an international student posted by Michigan State University for 2022-23.

Tuition	US\$41,330
Medical	US\$1,896
Room and Board	US\$11,508
Books and Supplies	US\$1,134
Personal and Misc	US\$3,826
TOTAL BUDGET	US\$59,694

Whilst these figures give an estimate of costs, there may be additional costs involved in attending. We've created this budget outline to help you plan accordingly:

INTERNATIONAL STUDENT BUDGET	ANNUAL COST
Application Stage	
Application Fee	
Entrance Exam Fee (SAT, ACT, TOEFL, IELTS)	
Visa Fees	
Arrival	
International Travel (airfare)	
Start Up Costs	
Education Costs	
International Tuition	
Student Fees	
Books	
Supplies	
Lodging	
Rent or Dormitory Fees	
Energy Bill (gas and electric if renting an apartment)	
Renter's Insurance (if renting an apartment)	
Clothing	
Health Insurance	
Telephone/Cell Phone	
Groceries	
Transportation (bus or train pass/fares)	
Personal Expenses (entertainment, eating out, etc.)	
Computer Expenses	
School Breaks	
Expenses When University is Closed	
Personal Travel	
Emergency Fund	
Emergency Money	
Returning Home	
Travel to Return Home	
TOTAL	

Many colleges and universities have their own budget tools online that can help you navigate their specific tuition costs, fees and other expenses. Here are examples of two Canadian universities, the University of Waterloo and McGill University, that offer helpful budget tools that are specific to students attending their institutions:

uwaterloo.ca/find-out-more/financing/interactive-budget www.mcgill.ca/studentaid/finances/build-your-budgets

Beyond building a budget, there are often innovative ways in which you can save on some of your expenses. Here are some questions you may want to ask yourself:

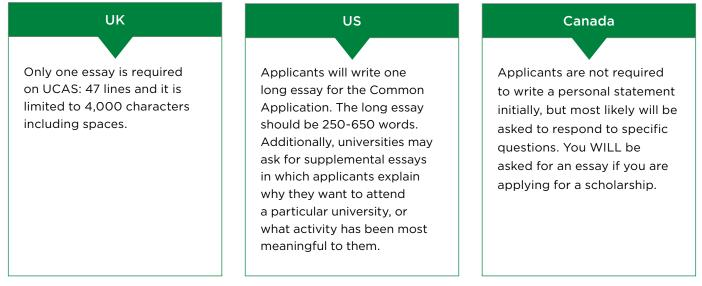
- 1. Shopping: Do you have a store that has good quality products, but is inexpensive?
- 2. Buying books: Is there a physical store or an online portal where you can get a good deal? Can you purchase used books?
- 3. Working on campus: Is working on or off campus available to international students?
- 4. Transportation: What's the most affordable and most efficient way to get around town?



Writing Personal Statements/Essays for Applications

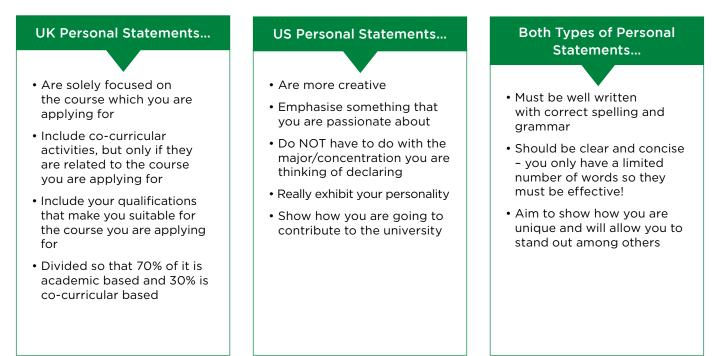
The personal statement is the part of your application that has the ability to set you apart from other applicants. It is an important component of the application process as it is the only piece of your application that can convey your personality to the admissions officers. Therefore, it is CRUCIAL for you spend a good amount of time on your personal statement. It takes time, creativity and focus to write a personal statement that shows your personality and interest in the university.

Personal Statement Requirements Are Dependent on Where You Apply:



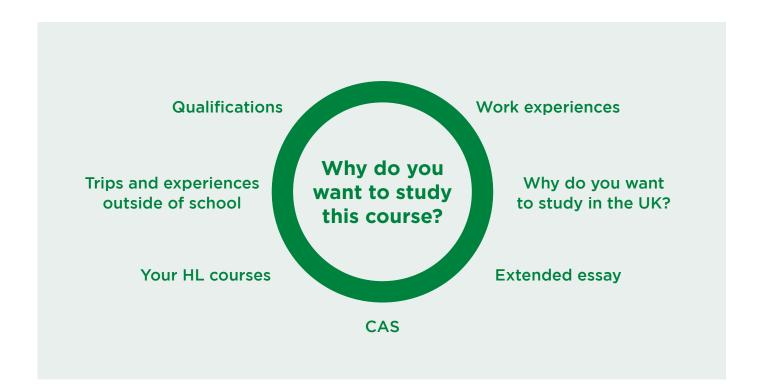
Personal Statement Styles:

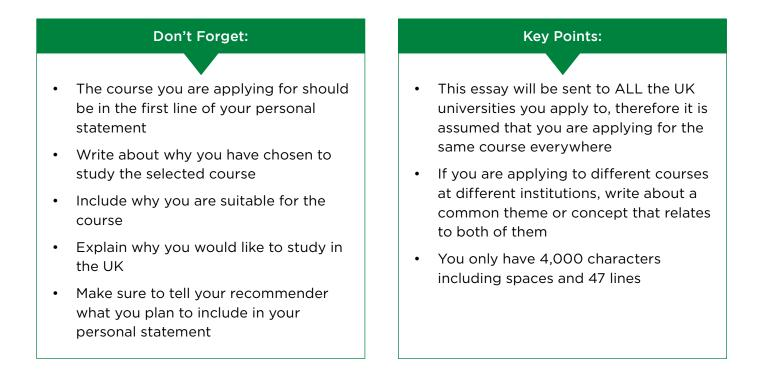
Personal statements for the UK and the US have completely different styles. Therefore, it is very important for you to understand exactly how these styles are different. Take a look at the comparison below:



The UK Personal Statement

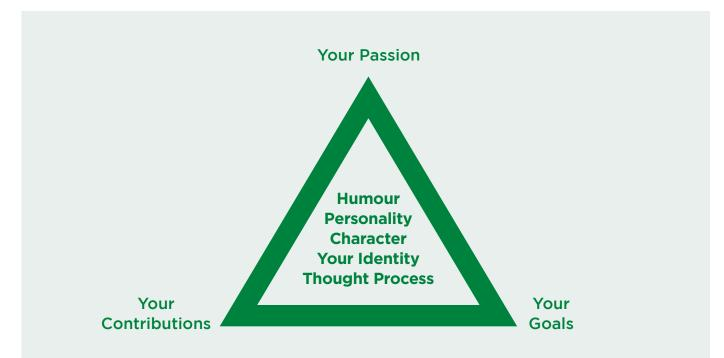
With the UK personal statement, everything MUST revolve around the course you are planning to pursue. It all MUST to relate to your course.





US Personal Statements and Essays

US personal statements are creative, fun and filled with the applicant's personality. US admissions officers read these with the expectation that it will convey the applicant's thought process, character, values, interests and experiences. It does NOT have to relate to the concentration/ major you intend on choosing.



Tips and Tricks:

- Drop the reader into the middle of the situation
- Write about something unique to YOU
- Make it memorable
- Write it with the goal in mind that you want your reader to continue reading
- Use descriptive, concise language
- Stick to one topic and elaborate from there; trying to write about too many things can cause confusion
- Incorporate any information you have learned about the school through research in the essay

Avoid the Cliché:

Do NOT write about what you THINK admissions officers want to read about because that is usually the exact opposite of what they are looking for

- Clichéd essays are redundant, boring and will not help you stand out
- Write about something that is unique to you and goes below the surface
- Here are two common essay clichés:
 - The Big Game: an athletics essay in which you learn the value of teamwork and dedication
 - The Do Good-er: an essay about community service that uses terms like "make a difference" and "giving back"

What Do Colleges and Universities Look for in Your Essay?

- Whatever your topic, it should reflect your true concerns and perspective. As you consider topics with whatever mix of seriousness, humour, confidence or confusion, remember that the search for material to write about is an extension of the normal process of thoughtful reflection. Simply sorting out your thoughts, thinking, talking with friends or daydreaming often leads to useful topics.
- Be ready to surprise yourself; your best writing and thinking may come from unexpected sources. A short passage in a long essay you carefully planned may include material far stronger than the rest and/or a whole new, productive direction. Be flexible; don't carry out your plan whilst overlooking unexpected ideas or writing with greater freshness or potential.
- Your prose style should be as impressive as the content of your essay. Write clearly; don't inflate your style. Use a thesaurus only to search for a more exact or accurate word; avoid language you wouldn't normally use.
- Some applicants underestimate the quality of their ideas. There's nothing more frustrating than believing that none of your topics are good enough; this belief is seldom justified. In fact, some of the best application essays stem from common events or experiences; what is remarkable is the writer's treatment of the topic. An idea may only seem "bad" because you haven't yet begun the draft that brings it to life. If several topics seem at all promising, pick one and begin writing. Even an unsuccessful draft may eventually lead you to your final product.
- Having a good idea for an essay is not the same as having finished the essay. Great topics will
 not excuse technical faults, uneven development, stylistic awkwardness or other problems.
 Sometimes ideas that seem great in the abstract may really be gimmicks. Be objective about
 your topic; for example, does your draft stand up to multiple readings? Does it reveal a
 substantial insight about yourself or your world view? Is it witty, or touching? If so, your
 essay's foundation is probably strong¹.

Editing Your Personal Statement

Editing your personal statement is very, very important. You only get a limited number of words so you need to use them well and correctly. Send any ideas, drafts or brainstorms to your university counsellor, who can help guide you.

A COUPLE OF THINGS...

- Admissions offices use software that will detect any plagiarism; your personal statement must be your own writing
- Proofread, proofread, proofread
- Write as many drafts as you need to perfect your essay
- Type your essay in a word processor first before copying and pasting it into an application
- Have fun with it!

Understanding an Admissions Decision

You'll likely receive a letter (or email) with one of the following decisions: Deferred, Rejected/ Denied, Waitlisted, Accepted, Late Acceptance.

Here's what they mean:

Deferred:

This only applies to Early Decision (ED)/Early Action (EA) applications and just means that your application has been moved to the Regular Decision (RD) round. For ED applications, you are now in a non-binding round of admissions.

Rejected/Denied:

This one is pretty self-explanatory. A rejection letter is basically a "sorry, you're not coming here" letter from the school.

Waitlisted:

You almost got in and you still might! Basically, you are their backup option. They are waiting to see how many of their first-choice applications accept their offer. Then, if there is space, they might just send you another letter that says "accepted" on it.

Conditional Acceptance:

You have been admitted, but only if you meet the terms set forth in your acceptance letter. The conditions often specify that you must earn a minimum number of IB points to retain your acceptance. Universities in the UK and Canada often conditionally accept students.

Accepted:

YAY! You did it! You've been accepted to the school. However, keep in mind that a lot of acceptances are conditional. This means that you cannot slack off for the rest of the year. Colleges and universities will be monitoring your final grades!

Late Acceptance:

You got in, just not for August/September. Sometimes schools, especially large ones, have students who enter during the second semester/trimester/quarter. They are pretty much forcing you to take a gap semester. This is fairly common with some of the University of California schools.



Choosing Where to Attend

Where are you going to spend the next three-five years of your life? This choice can be even harder than deciding where to apply.

Practical Questions:

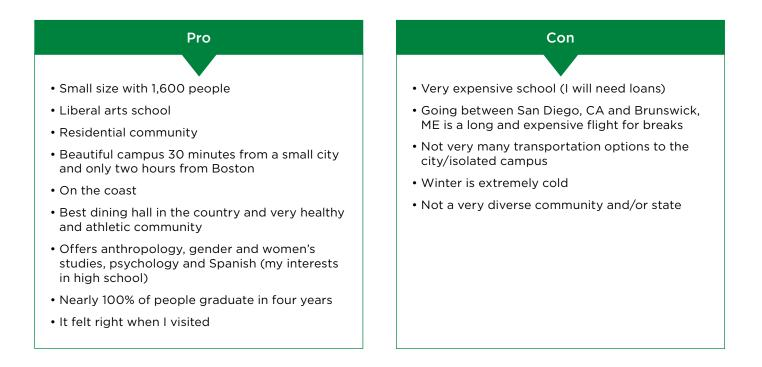
- Which school offered me a better financial aid package?
- Which has the overall lowest cost?
- What is the retention rate/graduation rate of each school?
- Will I graduate on time?

Emotional Questions:

- Which school has everything I want?!?
- Where do I want to live?
- Which acceptance letter made me jump for joy?

Basically, you need to talk to your family and discuss your priorities. You might have the luxury of choosing between several exciting options, or you may need to choose the least expensive. Either way, make a pro/con chart for each school! This will help you determine what is most important to you. Another way to weigh your options is to talk to current students at the university and ask them questions about their experiences. If you have the option, VISIT the schools. Visiting is the best way to know if you are a right fit.

Example: Here is the chart that Samantha Caras, former university counsellor from the Aga Khan Academy Mombasa, used in making her decision to attend Bowdoin College:



Next Steps After Selecting a College/University

As always, every school is different. You have to be extra diligent about checking your email and online student portals over the next few months because you will have a lot of forms to fill out.

Here Are Just a Few Things to Make Sure You Do:

- Make sure you officially accepted a university's offer (ON TIME)
- Submit your deposit
- Find information on housing and/or meal plans (especially if you are living on campus)
- Contact the International Student Office about visa application procedures
- Apply for your student visa AS EARLY AS POSSIBLE as processing can take time and often requires an in-person appointment. To apply for a student visa, you will typically need:
 - A completed visa application form
 - Fee payment and receipt
 - Your passport
 - Passport-format photographs
 - Your proof of university acceptance
 - Academic documents including test scores
 - Your proof of financial support, including scholarship letter (if applicable)
 - Medical report: make sure you have all of the right vaccinations (and proof!) and medical forms. For example, most US schools require measles, mumps, MMR and meningococcal meningitis vaccines
 - Any relevant correspondence with the university you are planning to attend
- For visa interviews, be prepared to answer specific, personal questions regarding your plans for study and stay in the country where you are choosing to attend university. Such questions will typically involve:
 - Your study plans
 - Your university choice
 - Your academic capability
 - Your financial status
 - Your post-graduation plans
- Verify your IB credits and check whether or not they will be transferred for credit
- Pay any bills that your university sends your tuition bill may need to be paid a month in advance and some schools will block enrolment if you haven't paid
- MAINTAIN YOUR GRADES AND DO NOT GET INTO ANY TROUBLE
 - Why? Many acceptances are conditional. If you get suspended, are caught cheating or fail a class they may rescind your offer.
- Update your online platform account to reflect all admissions outcomes and your final choice
- Thank the people who helped you through the process:
 - For example, teachers write letters of recommendation and spend their time (in addition to teaching) filling out forms for you. Thank them!
 - If anyone goes above and beyond to write you letters for scholarships, say thank you or they may not do it again for other students
 - Thank the admissions officers that helped you as you applied!

Application Organisers and Password Page

Application Organisers

Use the organisers on the next two pages to keep track of all your important information:

My fast facts:

Official Name: _____

DP2 Predicted Grade Total: _____

Year	Nov	Semester	May	Semester
	Exams	1	Exams	2
DP1				

Year	Nov Exams	Semester 1	Mocks
DP2			

SAT/ACT Scores:

Subject:
Date:
Score:
Subject:
Date:
Score:
Subject:
Date:
Score:
Language Proficienty Tests:
Test:

HL Subjects:

1:		
2:		
3:		

Test:_____

Score: _____

Score: _____

SL Subjects:

1:	
2:	
3:	

Country(s) of Ctizenship:

1:		
2:		

Password Page

UK Universities

UCAS User ID:	 	 	
UCAS Password:			

Canadian Universities

OUAC Login:	OUAC Password:
OUAC Application #:	

University Name	Login ID	Password	Application ID #

US Universities

Common App User ID:	Common App Password:
Collegeboard.com User ID:	Collegeboard.com Password:

University Name	Website Portal	Login ID	Password #

Application Research/Completion Sheet

Whilst your online university counselling platform will allow you to keep track of your applications and deadlines, you can also create a system, like the one below, to help you manage multiple deadlines, essays, testing requirements and financial aid.

School Name: University of Puget Sound	
Country: USA R	each / Target / Safety
Application Platform: Common Application	Username: <u>samantha@gmail.com</u>
Password: CollegeTime15!	D: CAID 15266812
Is there a separate financial aid/ scholars	
# of Essays: <u>1</u>	Recommendations: <u>1 Counsellor, 1-3 Teachers, 0-2 Other</u>
Application Type/Deadline: R.D. Jan 15, 202	5 Financial Aid Deadline: N/A
Submission Checklist:	
Application Submitted:	
Recommendation Letters Sent	
Transcript Sent (check how many they	y want and at what times)
Standardised Test Scores Sent	
—	

School Name:		
Country: Reach	n / Target / Safety	
Application Platform:	Username:	
Password:	ID:	
Is there a separate financial aid/ scholarship application? Y/N		
# of Essays:	Recommendations:	
Application Type/Deadline:	Financial Aid Deadline:	
Submission Checklist:		
Application Submitted:		
Recommendation Letters Sent		
Transcript Sent (check how many they want and at what times)		
Standardised Test Scores Sent		

School Name:		
Country: Reach	n / Target / Safety	
Application Platform:	Username:	
Password:	ID:	
Is there a separate financial aid/ scholarship application? Y/N		
# of Essays:	Recommendations:	
Application Type/Deadline:	Financial Aid Deadline:	
Submission Checklist:		
Application Submitted:		
Recommendation Letters Sent		
Transcript Sent (check how many they war	nt and at what times)	
Standardised Test Scores Sent		
School Name:		
Country: Reach	n / Target / Safety	
Application Platform:	Username:	
Password:	ID:	
Is there a separate financial aid/ scholarship a	pplication? Y/N	
# of Essays:	Recommendations:	
Application Type/Deadline:	Financial Aid Deadline:	
Submission Checklist:		
Application Submitted:		
Recommendation Letters Sent		
Transcript Sent (check how many they war	nt and at what times)	
Standardised Test Scores Sent		
School Name:		
	n / Target / Safety	
	Username:	
	ID:	
Is there a separate financial aid/ scholarship application? Y/N		
# of Essays:	Recommendations:	
	Financial Aid Deadline:	
Submission Checklist:		
Application Submitted:		
Recommendation Letters Sent		
Transcript Sent (check how many they want and at what times)		
Standardised Test Scores Sent		

School Name:		
Country: Reach	n / Target / Safety	
Application Platform:	Username:	
Password:	ID:	
Is there a separate financial aid/ scholarship a	pplication? Y/N	
# of Essays:	Recommendations:	
Application Type/Deadline:	Financial Aid Deadline:	
Submission Checklist:		
Application Submitted:		
Recommendation Letters Sent		
Transcript Sent (check how many they war	nt and at what times)	
Standardised Test Scores Sent		
School Name:		
Country: Reach	n / Target / Safety	
	Username:	
	ID:	
Is there a separate financial aid/ scholarship a	pplication? Y/N	
# of Essays:	Recommendations:	
Application Type/Deadline:	Financial Aid Deadline:	
Submission Checklist:		
Application Submitted:		
Recommendation Letters Sent		
Transcript Sent (check how many they war	nt and at what times)	
Standardised Test Scores Sent		
School Name:		
Country: Reach	n / Target / Safety	
Application Platform:	Username:	
Password:	ID:	
Is there a separate financial aid/ scholarship application? Y/N		
# of Essays:	Recommendations:	
Application Type/Deadline:	Financial Aid Deadline:	
Submission Checklist:		
Application Submitted:		
Recommendation Letters Sent		
Transcript Sent (check how many they want and at what times)		
Standardised Test Scores Sent		

Notes



Aga Khan Schools www.agakhanacademies.org www.agakhanschools.org



